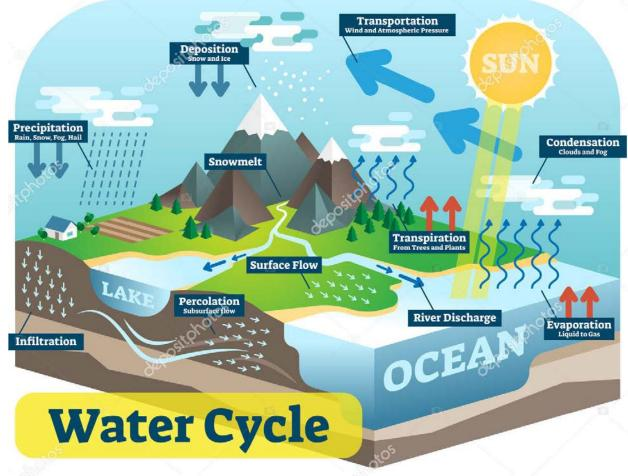
Diffusion of the Chemical contaminants and

quality of fish products



FishMed-Pl



### Topics in this lesson:

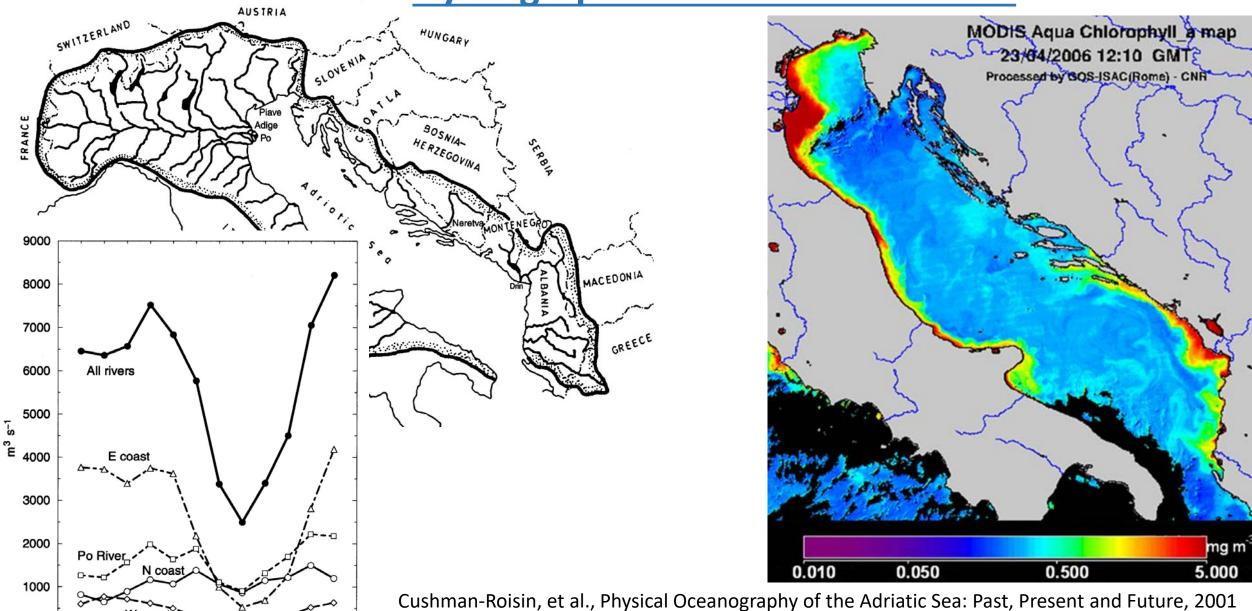
1. Description of the Adriatic basin, main oceanographic processes.

2. Nutrients that reach the sea via rivers.

3. Organic contaminants that are dispersed in the sea, for example: polycyclic aromatic hydrocarbons, pesticides .....

4. Fate and accumulation of chemical contaminants in marine organisms.

### **Hydrographic basin of the Adriatic**

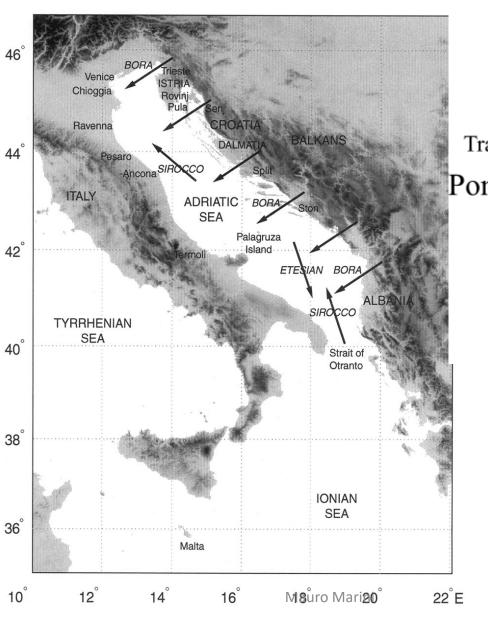


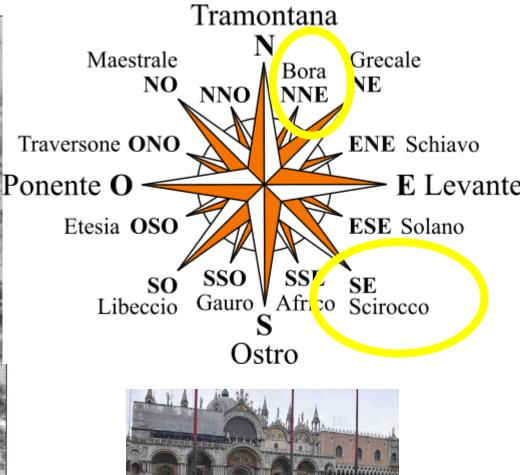
Cushman-Roisin, et al., Physical Oceanography of the Adriatic Sea: Past, Present and Future, 2001

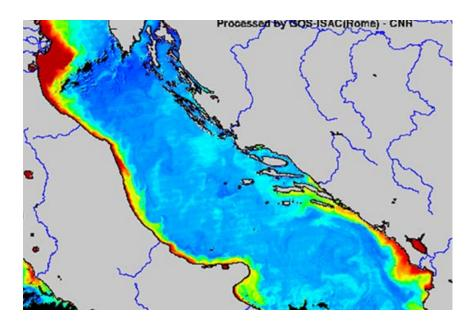
Mauro Marini

### **Effect of winds on the catchment area**

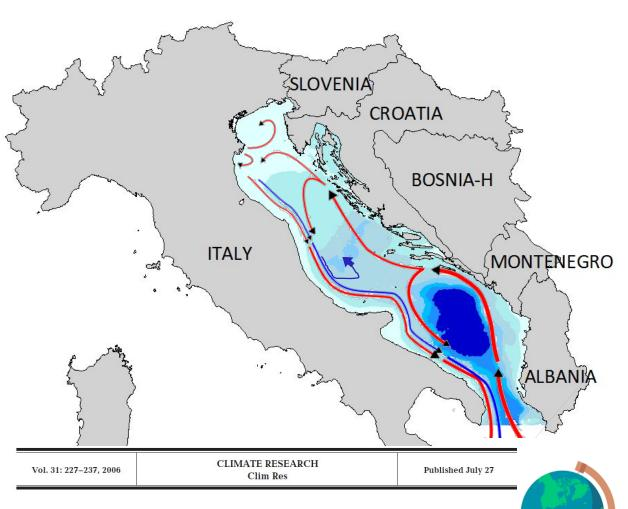


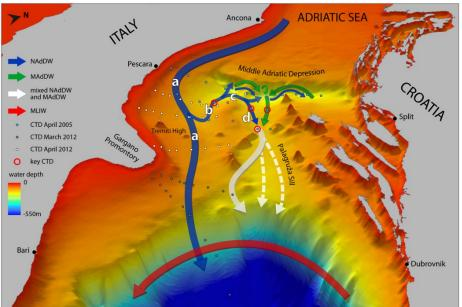






### **Circulation of the Adriatic Sea**





Short-term physical and chemical variations in the bottom water of middle Adriatic depressions

Marini et al., Marine Geology, 2016

### <u>Dense water evolution</u> <u>in Mid Adriatic depression</u>

Marine Geology 375 (2016) 5-14



Contents lists available at ScienceDirect

#### Marine Geology

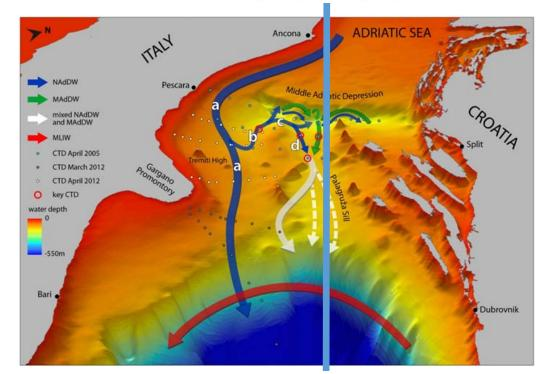
journal homepage: www.elsevier.com/locate/margo

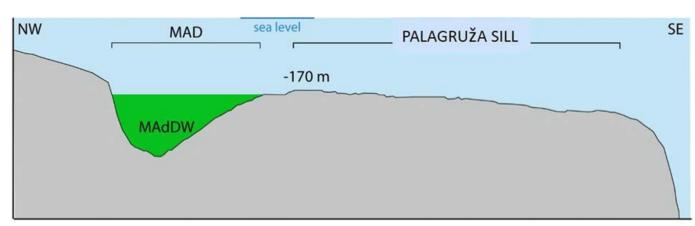


Role of the Mid-Adriatic deep in dense water interception and modification

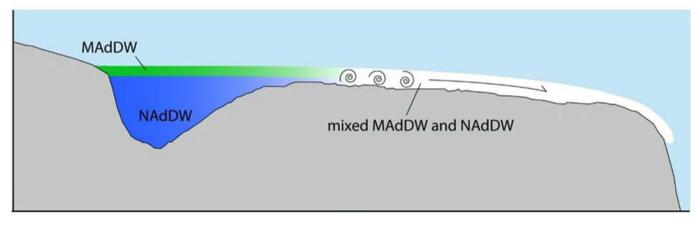


Mauro Marini <sup>a,\*</sup>, Vittorio Maselli <sup>b</sup>, Alessandra Campanelli <sup>a</sup>, Federica Foglini <sup>b</sup>, Federica Grilli <sup>a</sup>

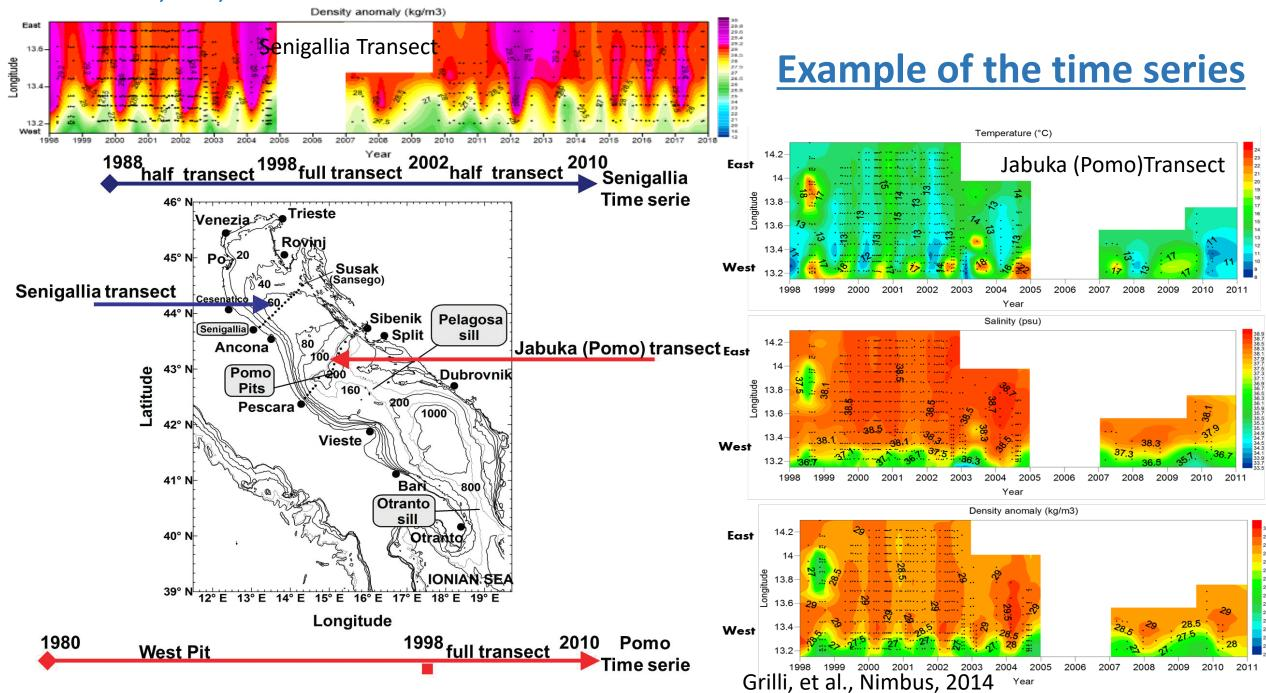




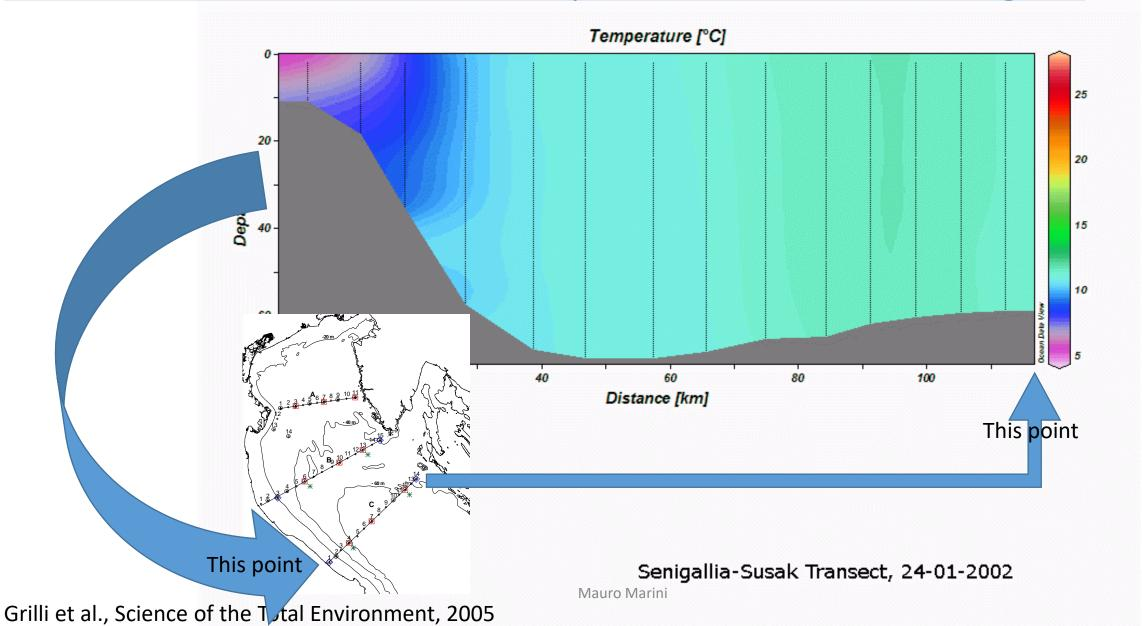




Mauro Marini

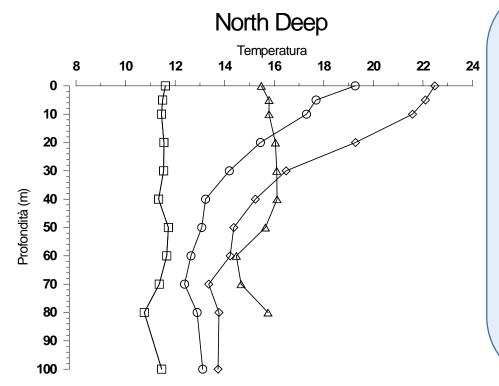


### Thermocline or double thermal layer in the transect of Senigallia



### Oceanographic seasons

Two databases were used to describe the thermal, saline and dynamic characteristics. For the Northern and Central basin, the <u>data base ATOS</u> (Adriatic Temperature, Oxygen and Salinity) made up of 5543 stations performed throughout the year from 1911 to 1983, while for the southern basin the <u>data base MATER</u> (Mass Transfer and Ecosystem Response) consisting of oceanographic data (from 1996 to 1999) relating to the measurements of physical and bio-chemical parameters in the water column. Spatial and seasonal averages were made for both.



To define the **oceanographic seasons**, we based ourselves on the trend of the average monthly heat flux at the sea surface. It turned out that the period during which the sea loses heat, i.e. winter, runs from January to April, while the period during which the sea receives heat, i.e. the summer period, runs from July to October. The transition period between winter and summer, i.e. spring, are the months of May and June the transition period between summer and winter, i.e. autumn, are the months of November and December.

03/03/2023

### Topics in this lesson:

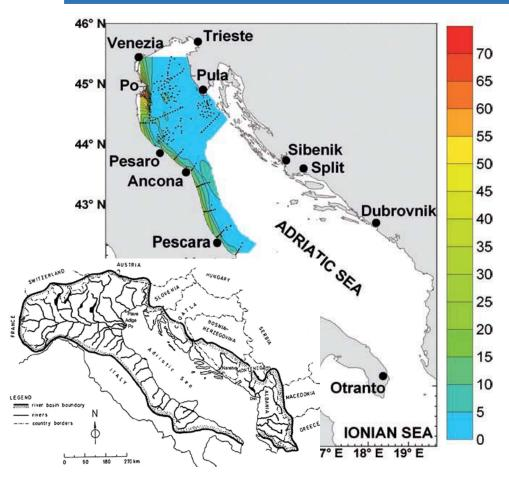
1. Description of the Adriatic basin, main oceanographic processes.

2. Nutrients that reach the sea via rivers.

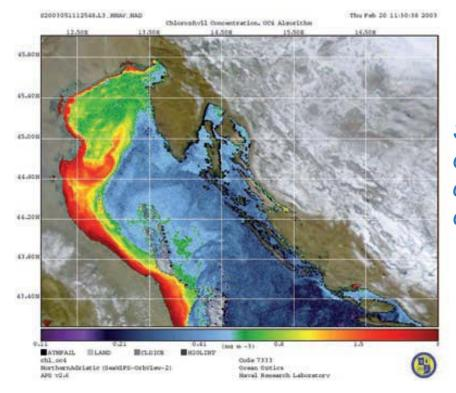
3. Organic contaminants that are dispersed in the sea, for example: polycyclic aromatic hydrocarbons, pesticides ......

4. Fate and accumulation of chemical contaminants in marine organisms.

### Winter surface distribution of dissolved inorganic nitrogen



Spatial distribution of the concentration of dissolved inorganic nitrogen (µM) on the surface in <u>February</u> 2003, the black dots represent the location of the measuring stations



Satellite image of surface distribution of chlorophyll concentration (mg/m²) dated **February** 20, 2003

JOURNAL OF GEOPHYSICAL RESEARCH, VOL. 113, C05S90, doi:10.1029/2007JC004370, 2008

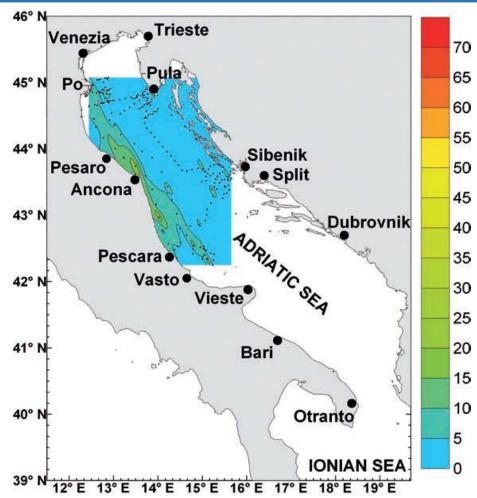


Seasonal variability and Po River plume influence on biochemical properties along western Adriatic coast

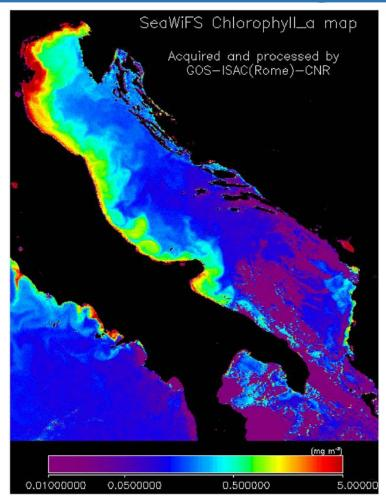
Mauro Marini, <sup>1</sup> Burt H. Jones, <sup>2</sup> Alessandra Campanelli, <sup>1</sup> Federica Grilli, <sup>1</sup> and Craig M. Lee<sup>3</sup>

Mauro Marini

### Summer surface distribution of dissolved inorganic nitrogen

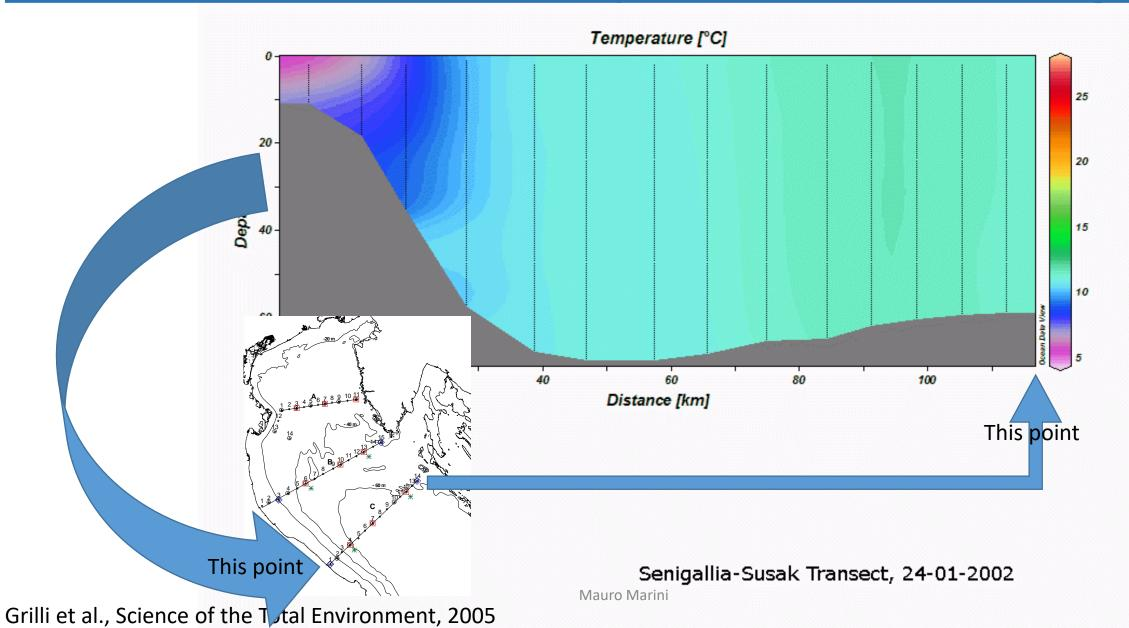


Spatial distribution of **dissolved inorganic nitrogen** concentration ( $\mu$ M) on the surface in the month of **May-June** 2003, the black dots represent thelocation of measuring stations.

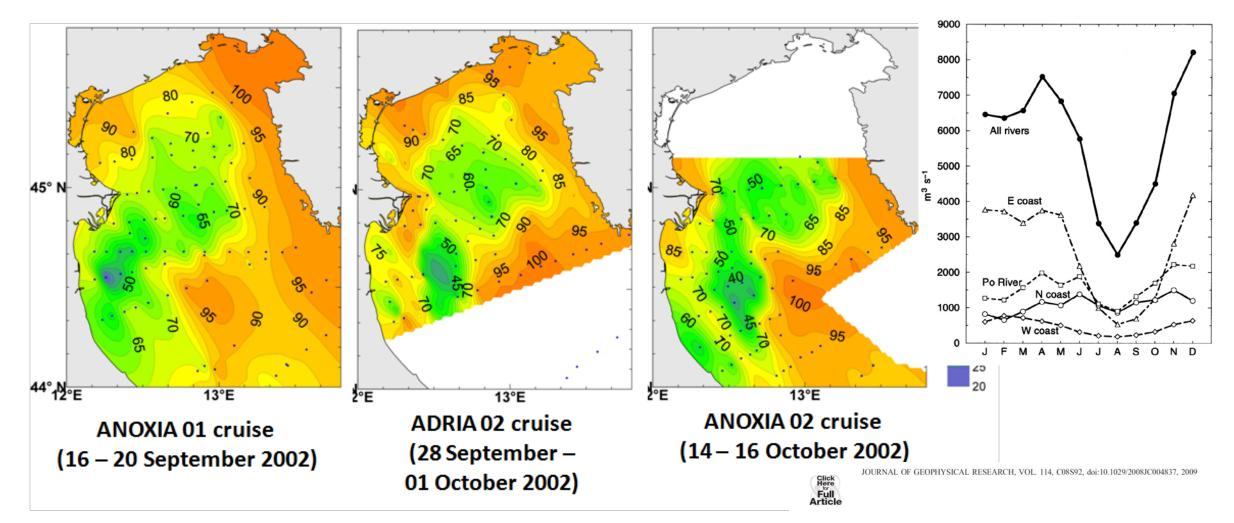


Satellite image of the surface distribution of **chlorophyll** concentration (mg/m²) from <u>June</u> 4, 2003

### Thermocline or double thermal layer in the transect of Senigallia



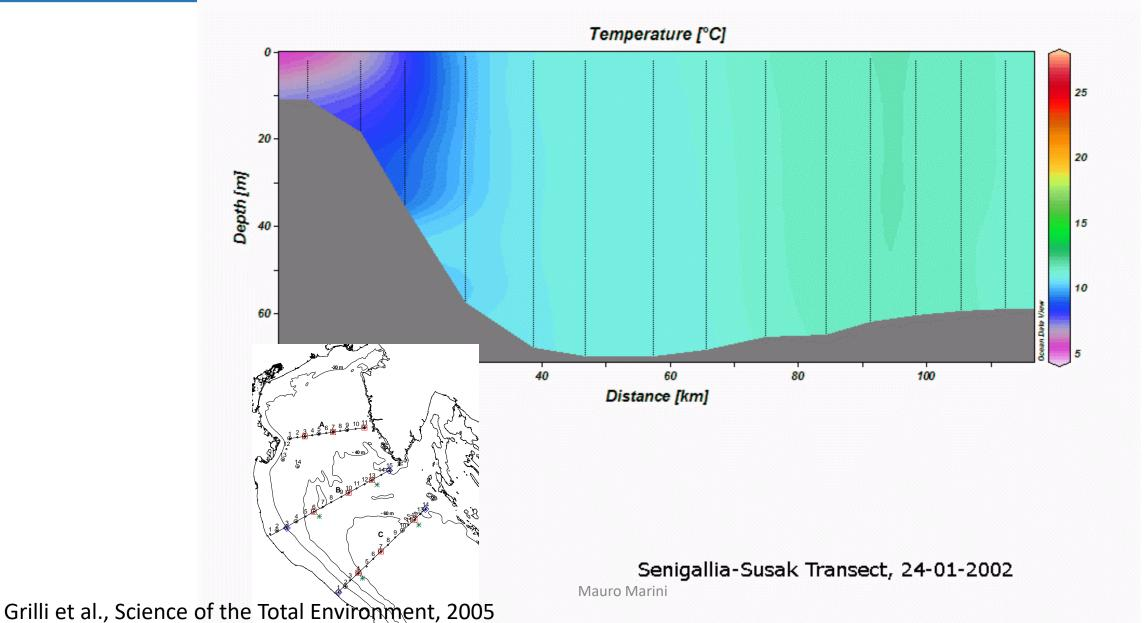
# Effect of the thermocline on coastal inputs. Hypoxia (% of oxygen saturation) on the waters of the bottom layer of the northern Adriatic.



Effects of bora wind on physical and biogeochemical properties of stratified waters in the northern Adriatic

A. Boldrin, <sup>1</sup> S. Camiel, <sup>1</sup> M. Giani, <sup>2</sup> M. Marini, <sup>3</sup> F. Bernardi Aubry, <sup>1</sup> A. Campanelli, <sup>3</sup> F. Grilli, <sup>3</sup> and A. Russo <sup>4</sup>

### Thermocline or double thermal layer transect of Senigallia



# Example of seasonal maps obtained from historical series

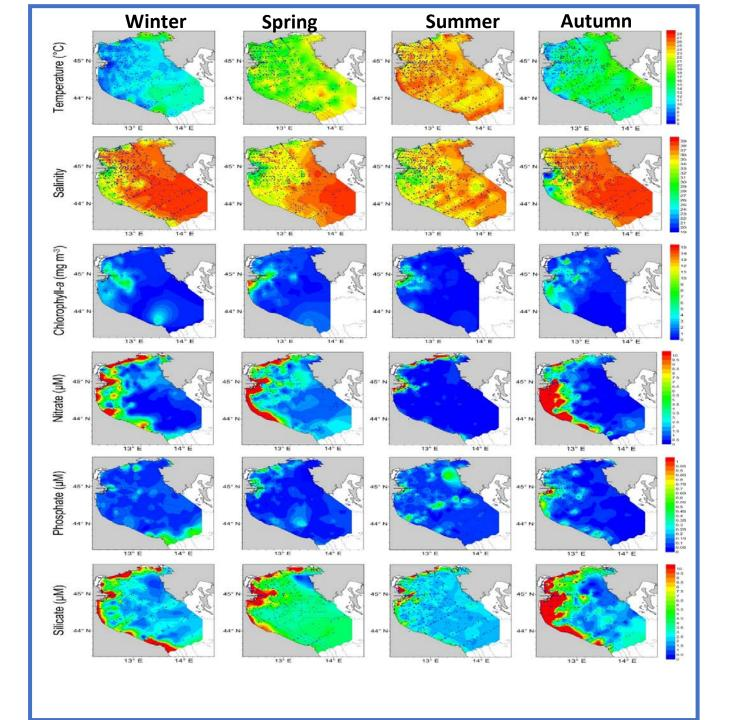




Article

Seasonal and Interannual Trends of Oceanographic Parameters over 40 Years in the Northern Adriatic Sea in Relation to Nutrient Loadings Using the EMODnet Chemistry Data Portal

Federica Grilli <sup>1,\*</sup>, Stefano Accoroni <sup>2,3</sup>, Francesco Acri <sup>4</sup>, Fabrizio Bernardi Aubry <sup>4</sup>, Caterina Bergami <sup>5</sup>, Marina Cabrini <sup>6</sup>, Alessandra Campanelli <sup>1</sup>, Michele Giani <sup>6</sup>, Stefano Guicciardi <sup>1</sup>, Mauro Marini <sup>1,3</sup>, Francesca Neri <sup>2</sup>, Antonella Penna <sup>3,7</sup>, Pierluigi Penna <sup>1</sup>, Alessandra Pugnetti <sup>4</sup>, Mariangela Ravaioli <sup>5</sup>, Francesco Riminucci <sup>5,8</sup>, Fabio Ricci <sup>3,7</sup>, Cecilia Totti <sup>2</sup>, Pierluigi Viaroli <sup>9</sup> and Stefano Cozzi <sup>10</sup>



### Italian oceanographic vessels used for these research



### Topics in this lesson:

1. Description of the Adriatic basin, main oceanographic processes.

2. Nutrients that reach the sea via rivers.

3. Organic contaminants that are dispersed in the sea, for example: polycyclic aromatic hydrocarbons, pesticides .....

4. Fate and accumulation of chemical contaminants in marine organisms.

### What are hydrocarbons?

Wide range of organic compounds containing only C and H atoms.

They are divided into two main categories:

Alifatic, linear chains e.g. Butane C<sub>4</sub>H<sub>10</sub>

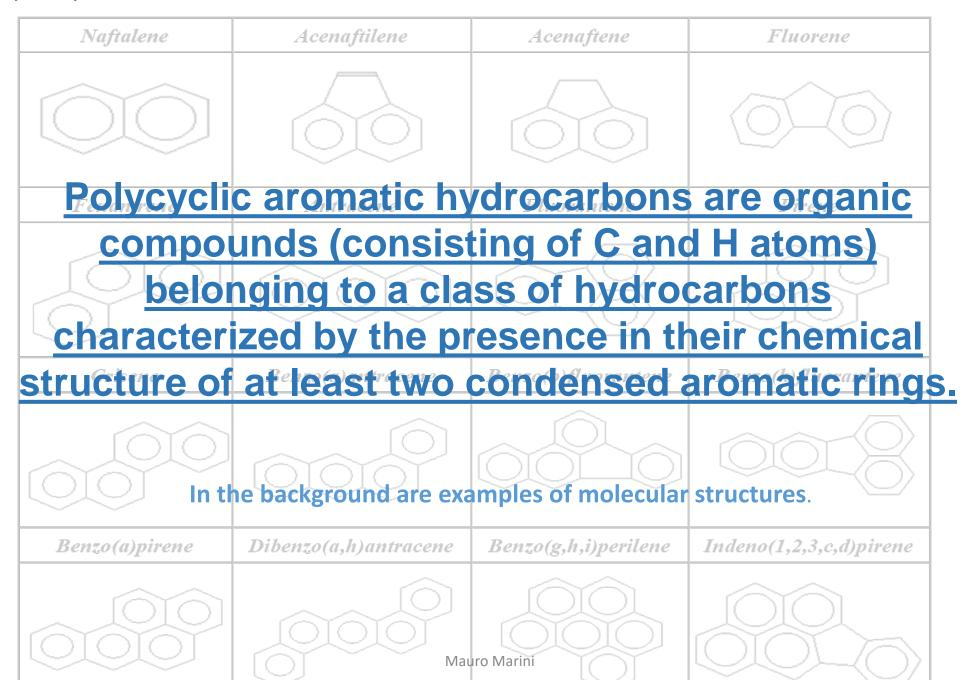
Polycyclic Aromatic Hydrocarbons (PAH), multiple aromatic rings linked together

e.g. Pirene 
$$C_{16}H_{10}$$

Benzene

- ➤ Light low molecular weight PAHs (2-3 rings condensed)
- ➤ Medium Molecular Weight IPA (4 rings condensed)
- ➤ Heavy high molecular weight PAHs (5-6 rings condensed)

STRONGLY LIPOPHILIC



#### SOURCES OF HYDROCARBONS

#### NATURAL

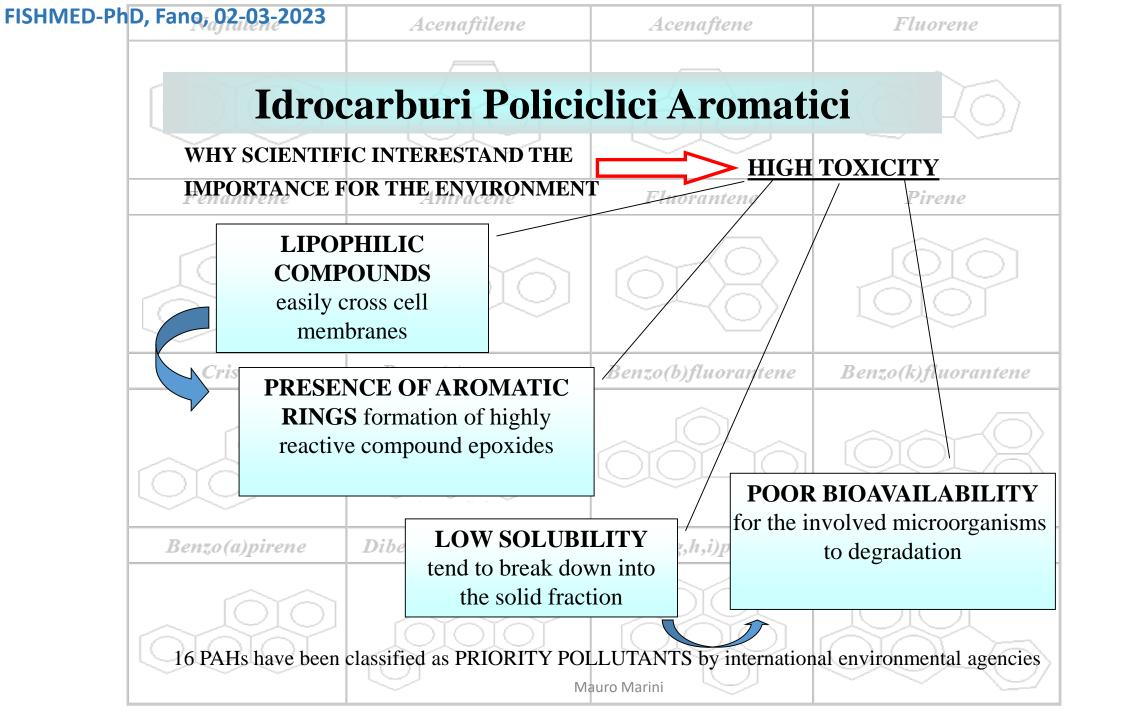


- Volcanic eruptions
- Forest fires
- Synthesized by plant organisms

#### **ANTROPOGENIC**



- **Industries**
- Oil processing
- Motor vehicle emissions



### **DISPERSION** Polycyclic Aromatic Hydrocarbons

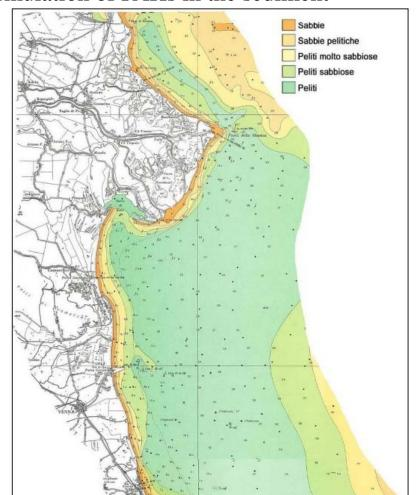
#### **ROLE OF RIVERS**

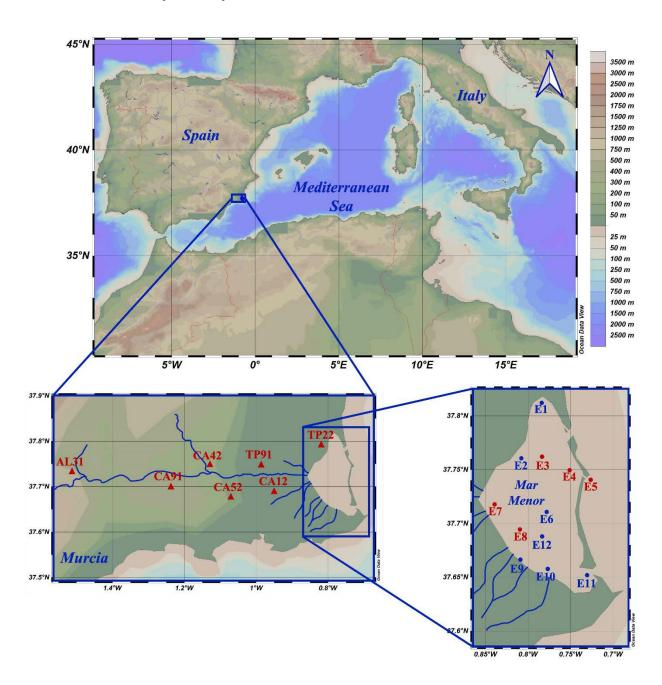
The deposition of suspended particulate increases the phenomena of accumulation of PAHs in the sediment

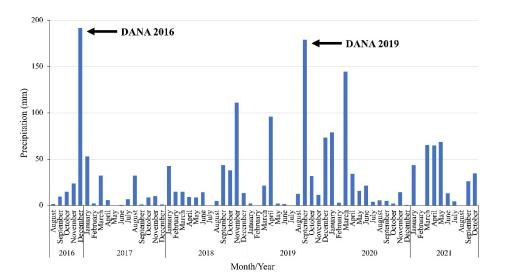
#### GRANULOMETRY OF THE SEDIMENT

PAHs are found in highest concentration in fine sediment ( $< 2 \mu m$ ). Fine particles adsorb more as they have a larger specific surface area

- The PAHs that we find in the Adriatic come mainly from anthropic sources and have a pyrolytic origin (combustion of organic material). Low PM/High PM < 1.
- The mainly polluted areas are the Po Delta (333.9 ng/g d.w.); the Gulf of Trieste (> 500 ng/g d.w.). The Ancona area is less polluted (184.6 ng/g d.w.). The quantification of PAHs contained in marine sediments is of the order of ppb, these values can be considered moderately low.
- The presence of PAHs decreases going from the western to the eastern Adriatic and from the coast to the open sea









#### FISHMED-PhD, Fano, 02-03-2023 **Turbidity — DANA 2016** — DANA 2019 150 Precipitation (mm) Pressure (m) **E7** 2017 2018 2021 2019 2020 Month/Year 37.8°N Journal of MDPI Marine Science and Engineering 37.75°N Extreme Flooding Events in Coastal Lagoons: Seawater 37.7°N Parameters and Rainfall over A Six-Year Period in the Mar Menor (SE Spain) 37.65°N Mariana Machado Toffolo 1,2,t, Federica Grilli 3,t, Catia Prandi 4,5, Stefano Goffredo 1,2 and Mauro Marini 2,3,\* Mar 2019 2017 2018 2020 2021 37.6°N Menor

0.85°W

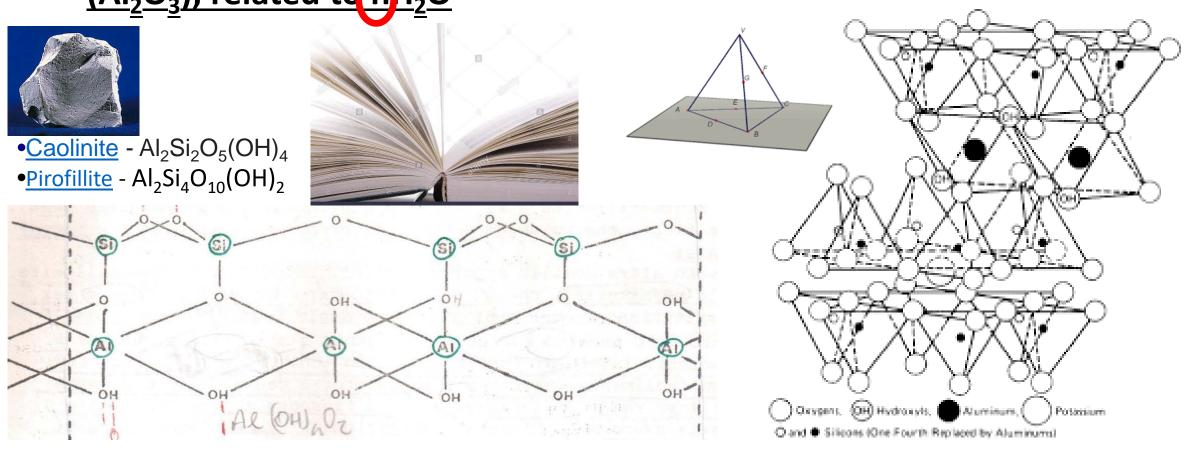
0.8°W

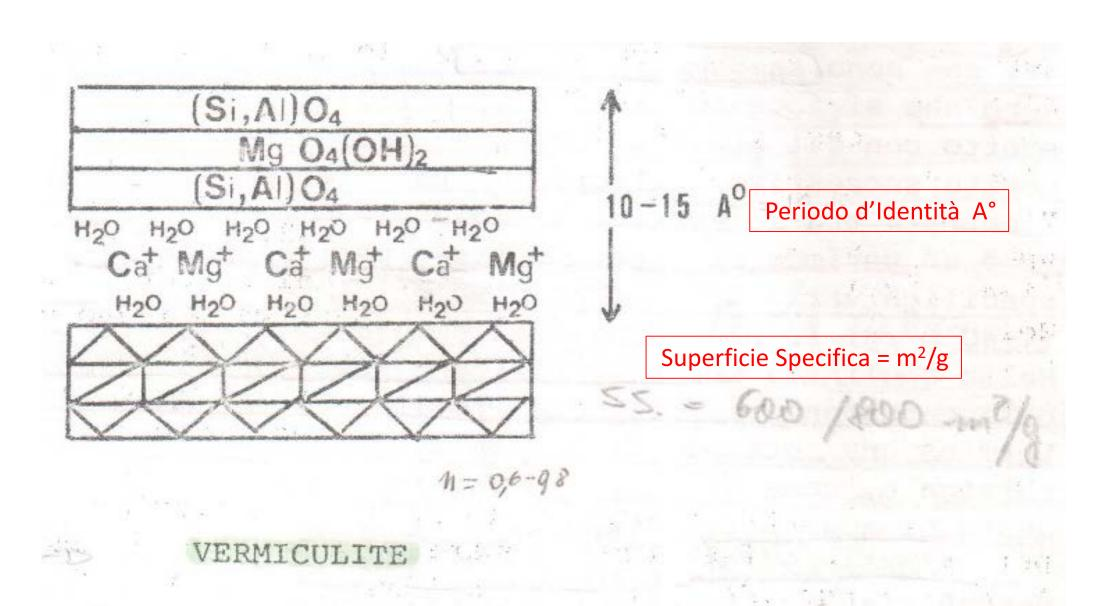
0.75°W

Year

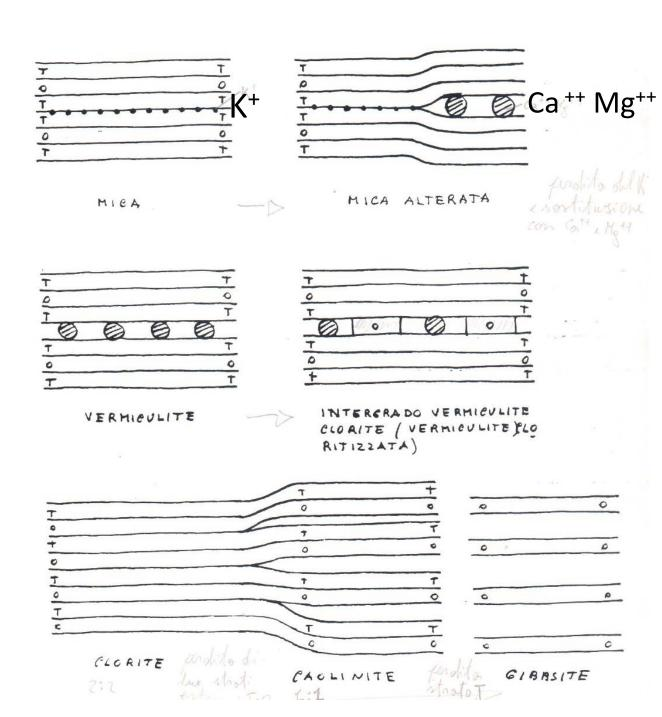
### Soil: Clay! Particle size < 2μm

• lamellar structure consisting of <u>silica hydrogel (SiO<sub>2</sub>) and allumina</u> (Al<sub>2</sub>O<sub>3</sub>), related to nH<sub>2</sub>O

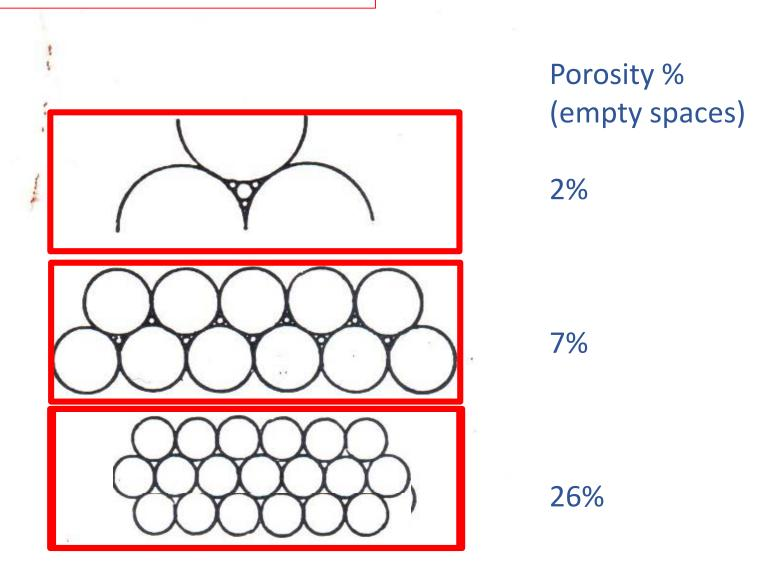




Gruppo della Caolinitie, Processo di trasformazione Rapporto Si:Al = 1:1  $Si_4O_{10}$ :  $Al_4(OH)_8$ 

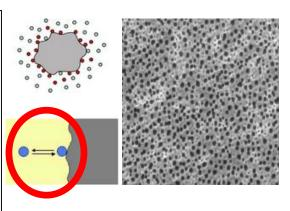


### Specific surface = m<sup>2</sup>/g



#### WHAT IS ADSORPTION?

Adsorption is a chemical-physical phenomenon involving two parts: the **adsorbed molecule** and the **adsorbent matrix**, in which the interactions (chemical bonds) between them occur only on the external surface of the adsorbent, in the wall directly exposed to the aqueous phase and in the porous walls present within the matrix



#### Contaminant

- Molecular shape
- Chemical structure
- **Dimensions**
- Solubility
- **Polarity**

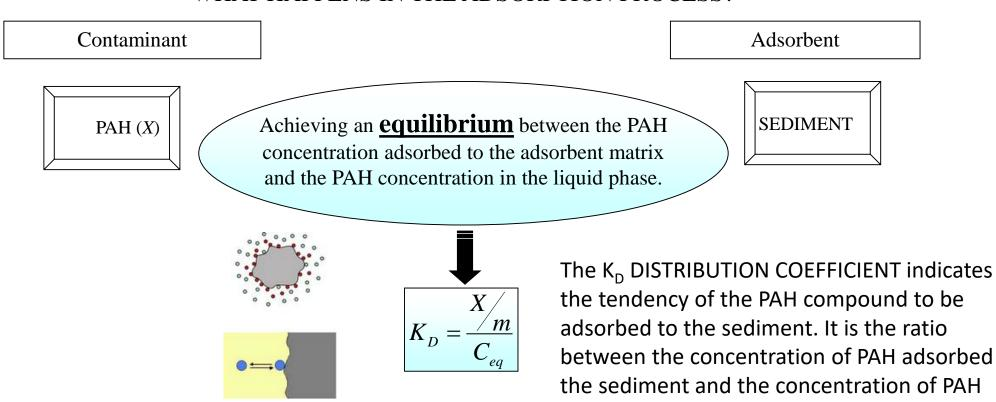
#### Sediment

- •Chemical-physical properties
- •Qualitative and quantitative composition
- •Humidity
- •Temperature

•pH

#### PAH adsorption process in marine sediments

#### WHAT HAPPENS IN THE ADSORPTION PROCESS?



The higher the  $K_D$  value the higher the trend of molecule to be retained in the adsorbent matrix the tendency of the PAH compound to be adsorbed to the sediment. It is the ratio between the concentration of PAH adsorbed to the sediment and the concentration of PAH present in the aqueous solution at equilibrium.

Chemosphere 90 (2013) 1839-1846



Contents lists available at SciVerse ScienceDirect

#### Chemosphere

journal homepage: www.elsevier.com/locate/chemosphere

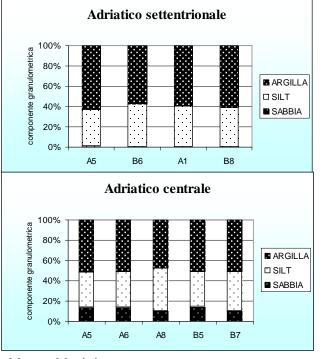


Persistence of polycyclic aromatic hydrocarbons in sediments in the deeper area of the Northern Adriatic Sea (Mediterranean Sea)

Mauro Marini\*, Emanuela Frapiccini

## 45°N 44°N 43°N 14°E 16°E 18°E

#### Granulometric characteristics



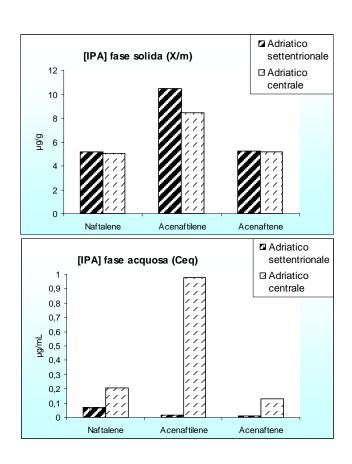
This study describes the persistence of PAHs in the deep and coastal sediments of the Northern Adriatic. Different environmental conditions were studied: salinity, temperature, sunlight, sediment particle size and organic matter in sediment. The average conditions in the deep areas of the Northern Adriatic are: salinity higher than 37, temperature lower than 11 °C, darkness and clayey sediments with a high organic matter content. These conditions increase the persistence of the PAHs in the deep area of the Northern Adriatic.

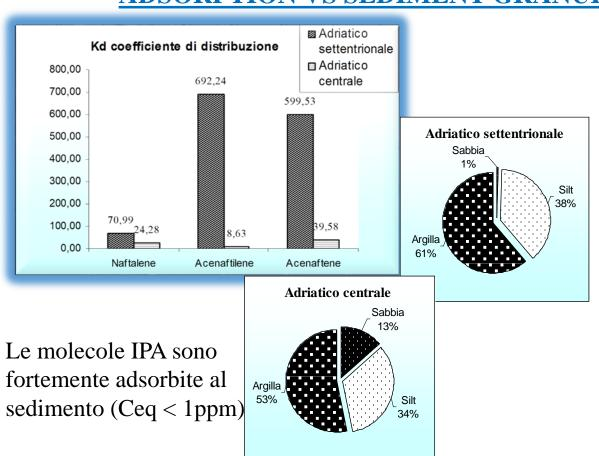
Mauro Marini

32

#### Adsorption process of PAHs in marine sediments of the Adriatic

#### ADSORPTION VS SEDIMENT GRANULOMETRY





The finer textured sediment (northern Adriatic) shows higher  $\mathbf{K}_{\mathrm{D}}$  values.

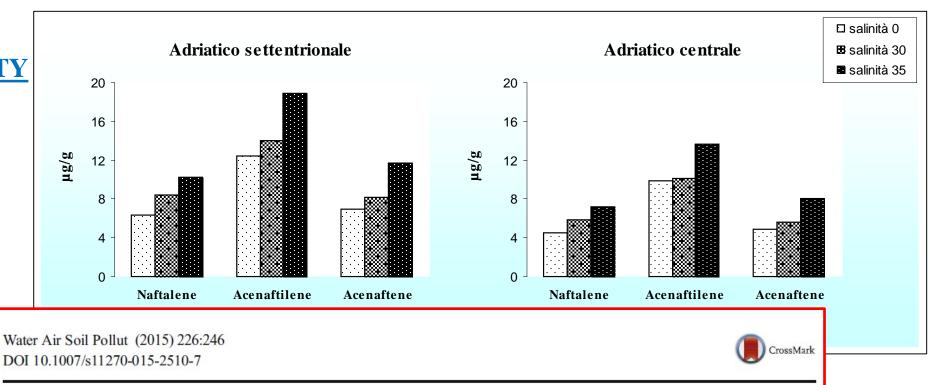
Mauro Marini 33

#### Adsorption process of PAHs in marine sediments of the Adriatic

#### **ADSORPTION VS SALINITY**

The presence of ionic solutes in water causes a decrease in the solubility of the contaminant

As the salt concentration increases, the PAH molecules are more adsorbed to the sediment



Polycyclic Aromatic Hydrocarbon Degradation and Sorption Parameters in Coastal and Open-Sea Sediment

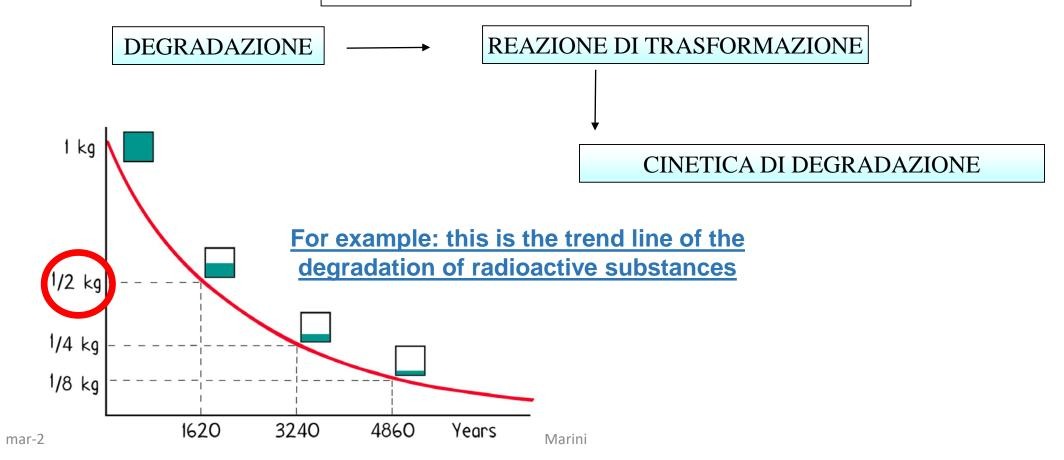
Emanuela Frapiccini · Mauro Marini

#### Degradation kinetics of PAHs in marine sediments of the Adriatic

#### WHAT IS A DEGRADATION KINETIC?

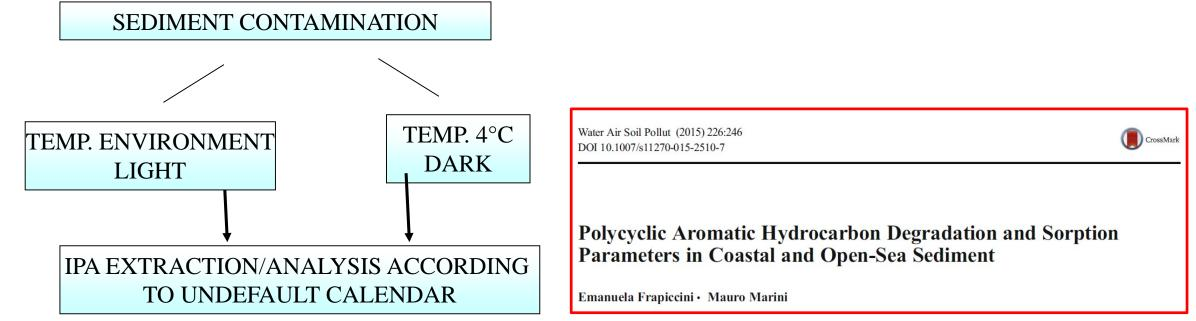
35

Degradation is a set of phenomena that transform the contaminant into substances of lower atomic weight and into inorganic substances



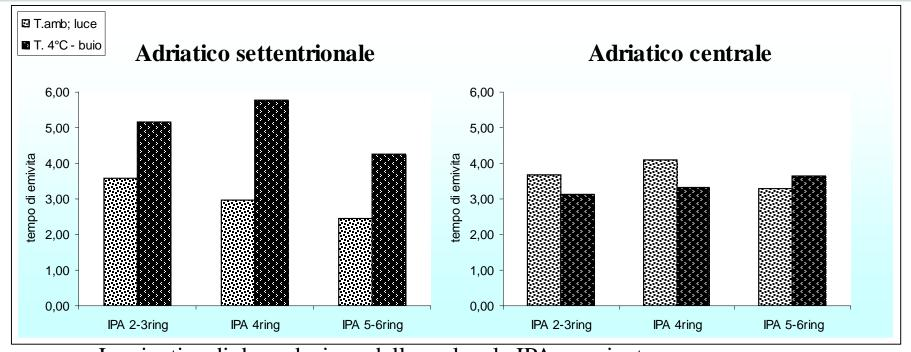
### The kinetics of a reaction studies the <u>speed</u> with which this reaction takes place

#### HOW TO STUDY DEGRADATION KINETICS?



mar-23

# Example of PAH degradation kinetics in marine sediments of the Adriatic



La cinetica di degradazione delle molecole IPA esaminate è veloce. Il tempo di emivita lo si raggiunge mediamente entro i primi tre giorni.

The degradation kinet

The degradation kinetics is slower in conditions of low temperature and in the absence of light.

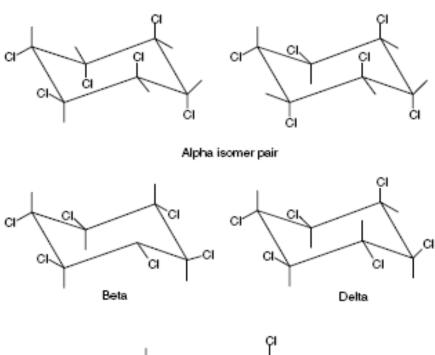


Non vi è una chiara relazione tra diverso numero di anelli aromatici e velocità di degradazione.

nD, Fano, 02-03-2023				
Naftalene		Acenaftilene	Acenaftene	Fluorene
GENERAL CONSIDERATION				
The	degra	dation kinetics is slow	ver in conditions of	low
The degradation kinetics is slower in conditions of low				
Fent temperature and absence of light, but there are many factors that				
condition the degradation (pH, presence of microorganisms, organic				
content, nutrients, oxygen, electron acceptors, PAH aqueous				
concentration)				
COM	Circiat			
The <b>granulometry of the sediment</b> has a decisive influence on the				
process of accumulation of PAHs. These compounds are strongly				
adsorbed to the sediment especially when it has a finer texture.				
— <b>Salinity</b> controls the solubility and bioavailability of PAHs in the				
aquatic environment as with increasing salinity the PAH molecules 3,c,d)pirene				
tend to be adsorbed to the sediment and therefore are less				
bioavailable for the microorganisms involved in the degradation				
		[O] Ma	auro Marini	
				* \

# Organic substances used in agriculture/industry: pesticides

## Example of Lindane (hexachlorocyclohexane) its various isomers



Organo-chlorinated insecticides such as, for example, hexachlorocyclohexane (lindane) and dichlorodiphenyltrichloroethane (DDT), have been extensively studied in the last 30-40 years: for their widespread diffusion, for their impact on non-target organisms, <u>for their</u> <u>bioaccumulation and for toxicity in humans</u>. Little is known about the accumulation in marine fish. Survey made 7 km north of the city of Durres (Albania).

About 0.7 km from the coast there was a pesticide factory. The production activity of the factory was stopped in 1991 and the sludge and processing residues containing lindane were buried in the production site. The whole area is below sea level and the surface waters reach the sea through a dewatering pump.



Symbols used according to the law for toxic substances



Old piston pump for DDT Used in the 60s





Concentrations of Lindane in the sediments at the mouth of the channel are in the range of 46 - 80 ng/g

Marini et al., Marine Pollution Bulletin, 2012



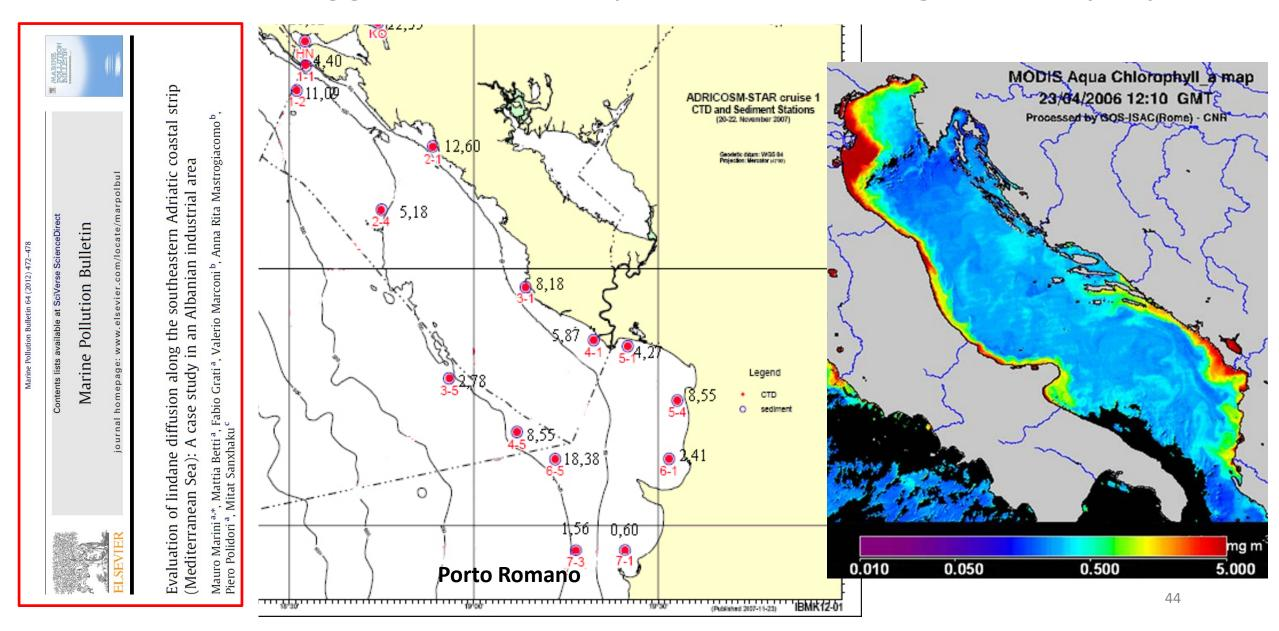
Ex pesticide factory

Porto Romano area

**Durres** city



## Lindane concentrations in ng/g in marine sediments sampled inshore and offshore along the 100 m bathymetry



# Topics in this lesson:

1. Description of the Adriatic basin, main oceanographic processes.

2. Nutrients that reach the sea via rivers.

3. Organic contaminants that are dispersed in the sea, for example: polycyclic aromatic hydrocarbons, pesticides .....

4. Fate and accumulation of chemical contaminants in marine organisms.

Bull Environ Contam Toxicol (2017) 98:656–661 DOI 10.1007/s00128-017-2056-z



# Comparison of Lindane and Carbaryl Pesticide Bioaccumulation in the Common Sole (Solea solea)

Frapiccini Emanuela <sup>1</sup> · Scarcella Giuseppe <sup>1</sup> · Guicciardi Stefano <sup>1</sup> · Betti Mattia <sup>1</sup> · Marini Mauro <sup>1</sup>

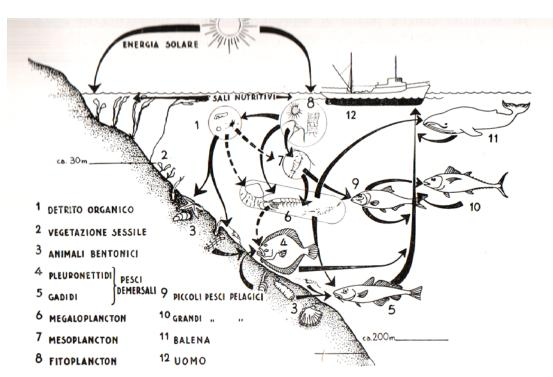


Fig. 17. Schema delle catene alimentari o di nutrizione nel mare (da Maldura in « Enciclopedia della Natura »).

## Organochlorines and carbamates are common

pesticides predominantly employed in agriculture. Large amounts of pesticides make their way into rivers and marine habitats. They accumulate in aquatic organisms through different exposure routes and gradually move up the food chain. Since contaminant bioaccumulation in animals is affected by several factors, this work harnessed several different approaches to explore the persistence of lindane, a long banned organochlorine pesticide, and carbaryl, a newer generation pesticide, in common sole (Solea solea), a major commercial species in Adriatic fisheries.

Lindane was not only more accumulated than carbaryl in sole liver, but it was also detected in greater amount in muscle tissue, the edible part (lindane, 7 ng/g; carbaryl, <0.004 ng/g w/w). Additional assays documented a greater accumulation of lindane in adults compared with juveniles and in specimens caught offshore than in those collected close to the coast. The present findings demonstrate the different accumulation dynamics of the two pesticides to confirm the benefits derived from the replacement of organochlorine pesticides with carbamate compounds.

Marine Pollution Bulletin 137 (2018) 61-68



Contents lists available at ScienceDirect

#### Marine Pollution Bulletin

journal homepage: www.elsevier.com/locate/marpolbul

AUSTRIA



Baseline

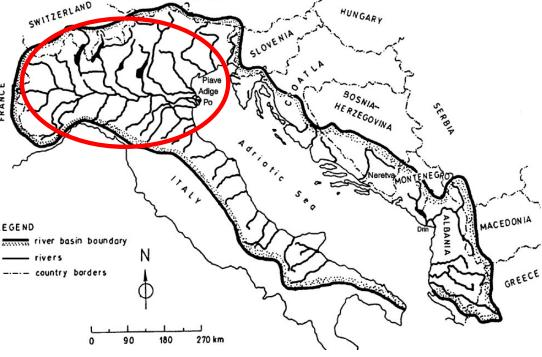
Polycyclic aromatic hydrocarbon (PAH) accumulation in different common sole (Solea solea) tissues from the North Adriatic Sea peculiar impacted area



Frapiccini Emanuela<sup>a</sup>, Annibaldi Anna<sup>b</sup>, Betti Mattia<sup>a</sup>, Polidori Piero<sup>a</sup>, Truzzi Cristina<sup>b</sup>, Marini Mauro<sup>a,\*</sup>

Po Valley, a very important agricultural region, the industrial heart of northern Italy and intensity





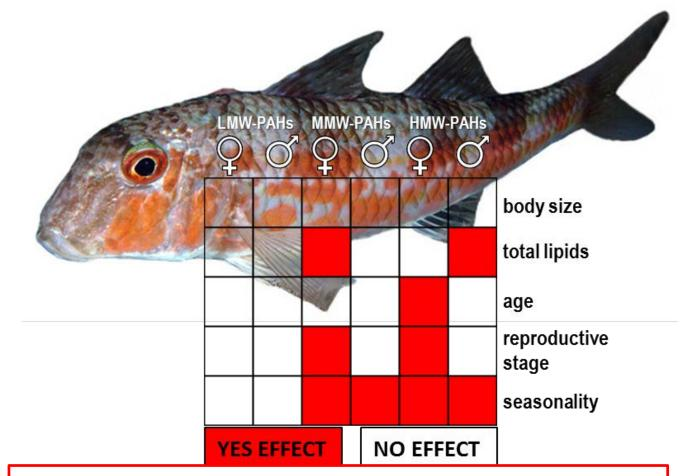
This study extends our knowledge of the bioaccumulation of polycyclic aromatic hydrocarbons (PAHs) in marine organisms and investigates its possible determinants. PAH levels were measured in Solea solea tissue and in marine sediments collected from three areas of the northern Adriatic Sea characterized by different anthropic impacts (Venetian Lagoon, Po Delta, and fishing grounds off Chioggia). The possibility of differential PAH bioaccumulation in different tissues (muscle, liver and gills) was investigated by seeking relationships between mean individual and total PAH concentrations in tissue and sediment samples, the physicochemical properties of PAHs (rings and Kow), and some key biological variables (lipid content of tissues, body size, habitat). The present study demonstrated that the lipid content might not be the only determinant of PAH bioaccumulation in common sole tissues. The habitat characteristics, the tissue types and some physicochemical

properties of compounds were closely related to PAH bioaccumulation.

This study evaluates the effects of biological factors of fish and seasonality on Polycyclic Aromatic Hydrocarbon (PAH) accumulation in red mullet (Mullus barbatus) tissue. Specimens were collected monthly with a bottom trawl net in an offshore fishing ground in the Northern and Central Adriatic Sea (Geographical Sub Area 17) throughout 2016.

The edible fillets of 380 individuals were analyzed for the concentrations of individual PAH, total PAH, and low, medium and high molecular weight (MW) PAHs. PAH bioaccumulation was related to their physicochemical characteristics (MW, and logarithm of the octanol-water partition coefficient, log Kow), some biological parameters of fish (body size, age, sex, reproductive stage and total lipid content), and catch season. The PAH bioaccumulation pattern and the effects of the different factors varied according to PAH MW.

The heavier (medium and high MW) PAHs showed higher levels in winter-autumn and in pre-spawners compared with spawners and post-spawners. Our findings suggest that an important detoxification mechanism, albeit limited to the heavier PAHs, acts in the spawning and post-spawning stage. Low MW PAHs appeared to be unaffected by reproductive stage, lipid content and seasonality. Reproductive stage and seasonality seem to play an important role in the accumulation of heavier PAH, whereas total lipid content and age seem to exert a limited influence, and body size no effect at all.



Environmental Pollution 258 (2020) 113742



Contents lists available at ScienceDirect

#### **Environmental Pollution**

journal homepage: www.elsevier.com/locate/envpol



Effects of biological factors and seasonality on the level of polycyclic aromatic hydrocarbons in red mullet (*Mullus barbatus*)\*



E. Frapiccini <sup>a, 1, \*</sup>, M. Panfili <sup>a, 1</sup>, S. Guicciardi <sup>a</sup>, A. Santojanni <sup>a</sup>, M. Marini <sup>a</sup>, C. Truzzi <sup>b</sup>, A. Annibaldi <sup>b</sup>

Marine Pollution Bulletin 176 (2022) 113461



Contents lists available at ScienceDirect

## Marine Pollution Bulletin

journal homepage: www.elsevier.com/locate/marpolbul





Mercury levels in *Merluccius merluccius* muscle tissue in the central Mediterranean Sea: Seasonal variation and human health risk

Federico Girolametti <sup>a</sup>, Monica Panfili <sup>b</sup>, Sabrina Colella <sup>b</sup>, Emanuela Frapiccini <sup>b,\*</sup>, Anna Annibaldi <sup>a,c</sup>, Silvia Illuminati <sup>a</sup>, Mauro Marini <sup>b,c</sup>, Cristina Truzzi <sup>a</sup>

Is the first study evaluating THg levels in hake fillets in relation to ecological (season) and biological (body size, sex, sexual maturity, lipid content) parameters. THg levels in muscle showed no sex-related differences; in contrast, significant season-related differences were found in females, with higher levels in spring-summer compared with autumn-winter. No season-related differences were seen in males. A significant sex effect was found for body size and sexual maturity. Females showed a correlation between THg level and length, THg being significantly higher in mature compared with immature specimens. No significant sex effect was found for muscle lipid content, because a correlation between THg concentration and tissue lipids was found in both sexes.

This study demonstrates that European hake caught in the northern and central Adriatic is safe for human consumption.






Review

## Methylmercury and Polycyclic Aromatic Hydrocarbons in Mediterranean Seafood: A Molecular Anthropological Perspective

Andrea De Giovanni 1,2,\* , Cristina Giuliani 3, Mauro Marini 2,4 and Donata Luiselli 1,2

In the present review, we summarize the results of epidemiological investigations on the genetic component of individual susceptibility to methylmercury and polycyclic aromatic hydrocarbons exposure in humans, and on the effects that these two pollutants have on human epigenetic profiles (DNA methylation). Then, we provide evidence that Mediterranean coastal communities represent an informative case study to investigate the potential impact of methylmercury and polycyclic aromatic hydrocarbons on the human genome and epigenome, since they are characterized by a traditionally high local seafood consumption, and given the characteristics that render the Mediterranean Sea particularly polluted.

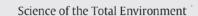


Peculiar polycyclic aromatic hydrocarbons accumulation patterns in a non-zooxanthellate scleractinian coral

Frapiccini Emanuela  $^{a_id_i1}$ , Caroselli Erik $^{b_id_i1}$ , Franzellitti Silvia $^{c_id}$ , Prada Fiorella  $^{a_id_i2}$ , Marini Mauro $^{a_id_i}$ , Goffredo Stefano $^{a_id}$ 

Science of the Total Environment 743 (2020) 140781

Contents lists available at ScienceDirect



journal homepage: www.elsevier.com/locate/scitotenv



Accumulation of PAHs in the tissues and algal symbionts of a common Mediterranean coral: Skeletal storage relates to population age structure



Erik Caroselli <sup>a,e,1</sup>, Emanuela Frapiccini <sup>b,e,1</sup>, Silvia Franzellitti <sup>c,e</sup>, Quinzia Palazzo <sup>d,e</sup>, Fiorella Prada <sup>a,e</sup>, Mattia Betti <sup>b,e</sup>, Stefano Goffredo <sup>a,e,\*</sup>, Mauro Marini <sup>b,e,\*</sup>



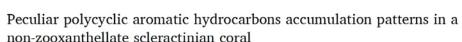
Marine Pollution Bulletin 184 (2022) 114109

Contents lists available at ScienceDirect

#### Marine Pollution Bulletin

journal homepage: www.elsevier.com/locate/marpolbu







Frapiccini Emanuela  $^{a,d,1}$ , Caroselli Erik  $^{b,d,1}$ , Franzellitti Silvia  $^{c,d}$ , Prada Fiorella  $^{a,d,2}$ , Marini Mauro  $^{a,d,*}$ , Goffredo Stefano  $^{a,d}$ 

Science of the Total Environment 743 (2020) 140781



Contents lists available at ScienceDirect

#### Science of the Total Environment

ournal homepage: www.elsevier.com/locate/scitotenv



Accumulation of PAHs in the tissues and algal symbionts of a common Mediterranean coral: Skeletal storage relates to population age structure



Erik Caroselli <sup>a,e,1</sup>, Emanuela Frapiccini <sup>b,e,1</sup>, Silvia Franzellitti <sup>c,e</sup>, Quinzia Palazzo <sup>d,e</sup>, Fiorella Prada <sup>a,e</sup>, Mattia Betti <sup>b,e</sup>, Stefano Goffredo <sup>a,e,\*</sup>, Mauro Marini <sup>b,e,\*</sup>

#### In conclusions.

Assessing the sources and accumulation patterns of polycyclic aromatic hydrocarbons (PAHs) in corals is critical, as they threaten coral ecosystem resilience in addition to other anthropogenic pressures. We determined acenaphthene, fluorene, fluoranthene, and pyrene concentration in the skeleton and soft tissue of 7 adult and 29 old specimens of the non-zooxanthellate coral Leptopsammia pruvoti from the Mediterranean Sea.

Leptopsammia pruvoti accumulated 2–72 times higher PAH concentrations than the previously investigated zooxanthellate Balanophyllia europaea living at the same site at shallower depth, likely in relation to the different trophic strategy. Low molecular weight PAHs were preferentially accumulated compared to high molecular weight PAHs.

pollution sources. Populations of L. pruvoti immobilized

PAHs in the skeleton 3–4 orders of magnitude more

efficiently than B. europaea. This highlights the need to investigate other non-zooxanthellate species, which represent the majority of Mediterranean scleractinians, but are widely overlooked with respect to the few zooxanthellate species.



Mauro Marini CNR-IRBIM-Ancona https://www.researchgate.net/profile/Mauro-Marini

## **Conclusions**:

Contaminants spread easily into the sea mainly through **rivers**;

In fish, the contaminants are found accumulated in the various organs: gills, liver and muscle;

The contaminants are also **present in other marine organisms and sediments** in non-negligible concentrations;

The results of research on edible marine products do **not show dangerous concentrations** for human health **but** we must always bear in mind that they **accumulate**.

Human toxicity may develop in human tissue over time.



Mauro Marini CNR-IRBIM-Ancona https://www.researchgate.net/profile/Mauro-Marini

